Appendix G Air Quality Monitoring Results

24-hour TSP Monitoring Results at Station E-A14a (Block B, Merit Industrial Centre)

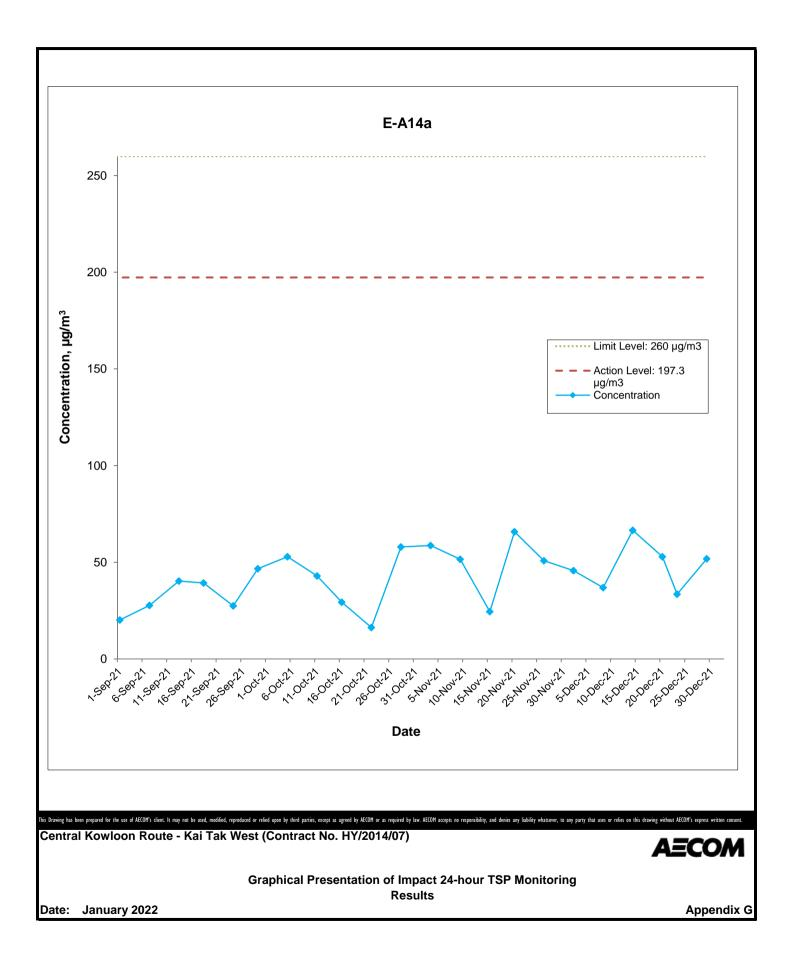
	Weather	Air	Atmospheric Flow Rate (m ³ /min.)		Av. flow Total vol.		Filter Weight (g)		Particulate	Elapse Time		Sampling	Conc.	
Date	Condition	Temp. (°C)	Pressure (hPa)	Initial	Final	(m³/min)	(m ³)	Initial	Final	weight(g)	Initial	Final	Time(hrs.)	(µg/m³)
2-Dec-21	Fine	17.4	1021.8	1.34	1.34	1.34	1925.3	2.7901	2.8781	0.0880	12018.36	12042.36	24.00	45.7
8-Dec-21	Fine	20.1	1022.3	1.34	1.34	1.34	1925.3	2.6618	2.7329	0.0711	12042.36	12066.36	24.00	36.9
14-Dec-21	Fine	20.5	1018.6	1.34	1.34	1.34	1925.3	2.7967	2.9248	0.1281	12066.36	12090.36	24.00	66.5
20-Dec-21	Cloudy	17.2	1017.6	1.34	1.34	1.34	1925.3	2.7990	2.9008	0.1018	12090.36	12114.36	24.00	52.9
23-Dec-21	Fine	19.9	1016.8	1.34	1.34	1.34	1925.3	2.7940	2.8585	0.0645	12114.36	12138.36	24.00	33.5
29-Dec-21	Sunny	18.6	1023.2	1.34	1.34	1.34	1925.3	2.8100	2.9097	0.0997	12138.36	12162.36	24.00	51.8
													Average	47.9
													Minimum	33.5

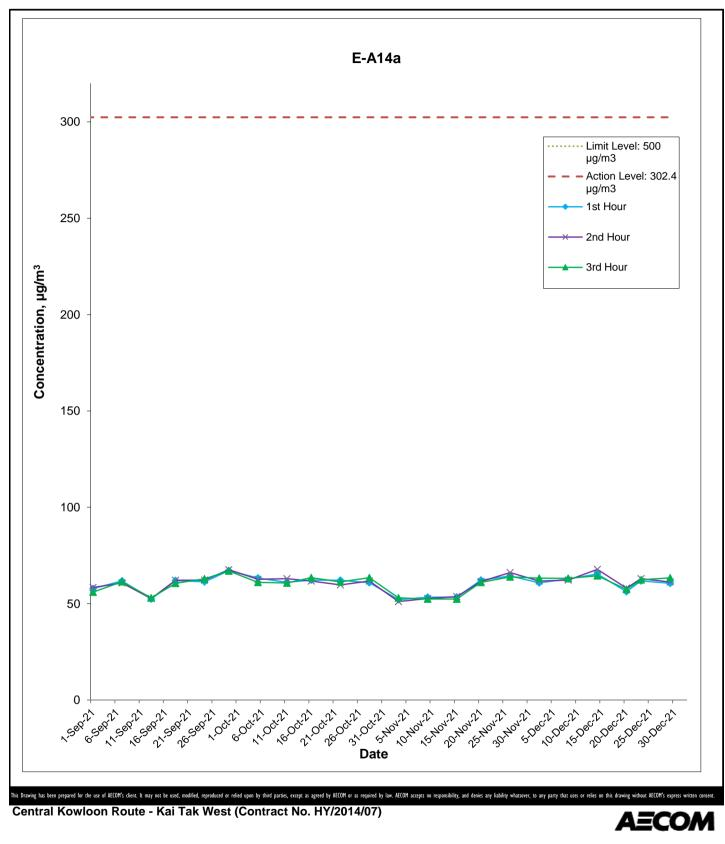
Maximum 66.5

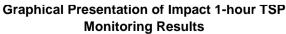
Appendix G Air Quality Monitoring Results

1-hour TSP Monitoring Results at Station E-A14a (Block B, Merit Industrial Centre)

	Start		1st Hour	2nd Hour	3rd Hour
	Time	Weather	Conc.	Conc.	Conc.
Date	(hh:mm)	Condition	(µg/m³)	(µg/m³)	(µg/m³)
2-Dec-21	12:10	Fine	60.8	61.7	63.2
8-Dec-21	10:02	Fine	62.8	62.2	63.1
14-Dec-21	13:05	Fine	65.4	67.8	64.5
20-Dec-21	13:00	Cloudy	56.2	58.1	57.4
23-Dec-21	13:50	Fine	61.8	63.0	62.4
29-Dec-21	10:15	Sunny	60.6	61.2	63.4
				Average	62.0
				Min	56.2
				Max	67.8

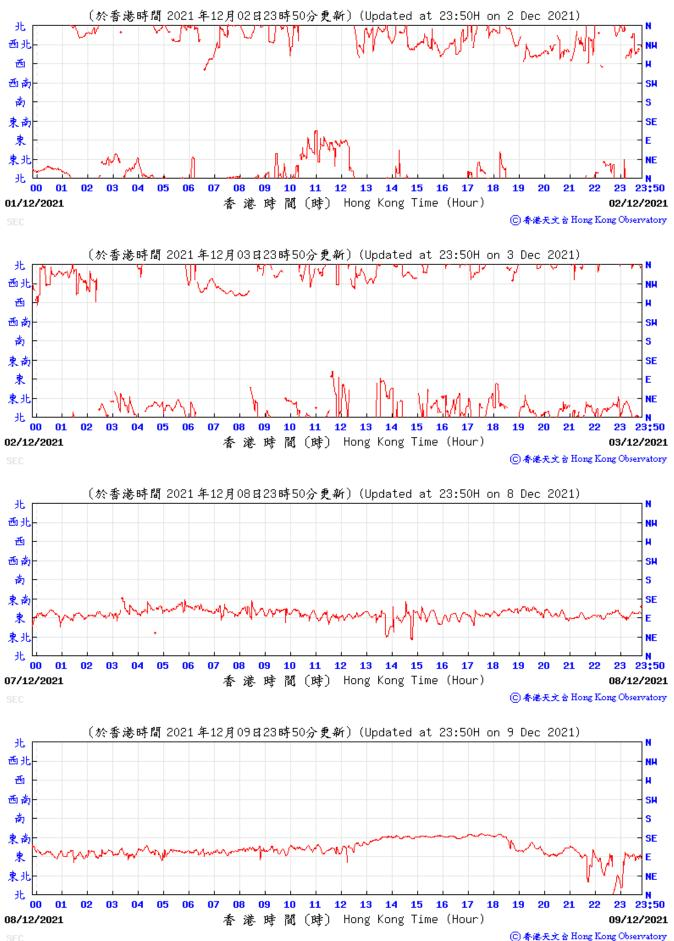


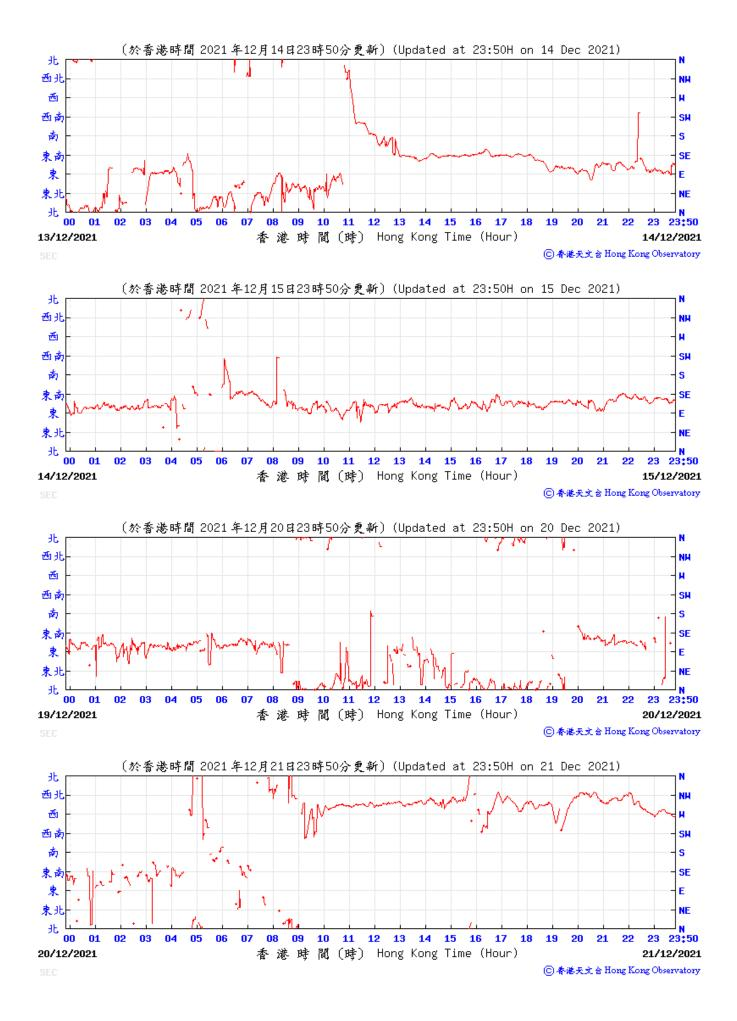


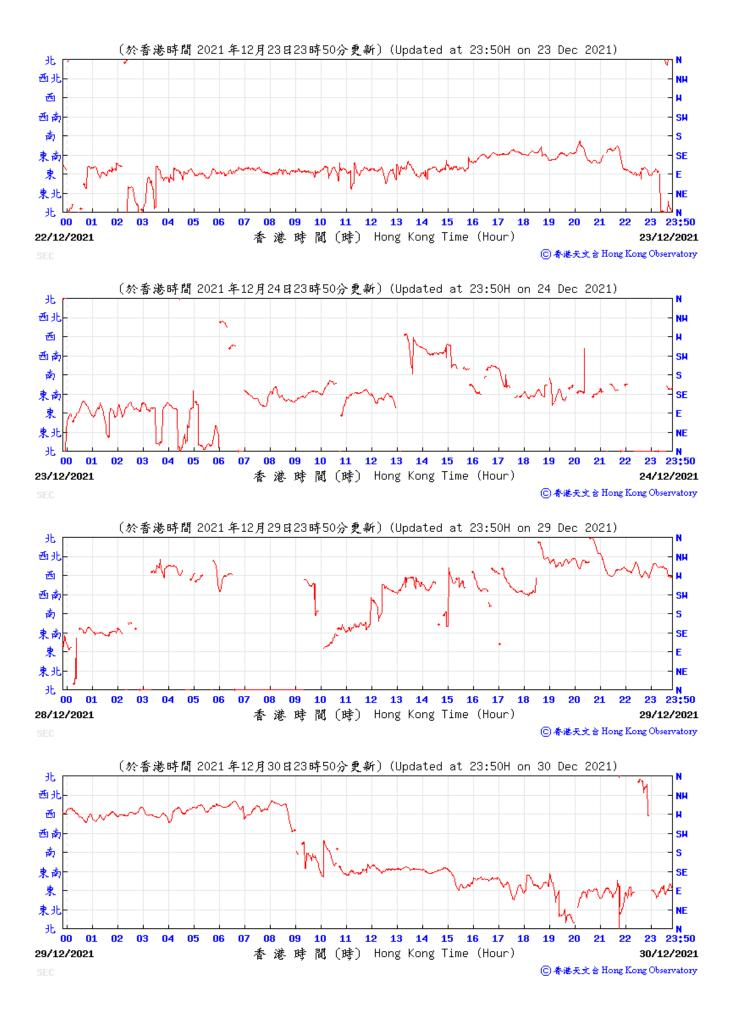


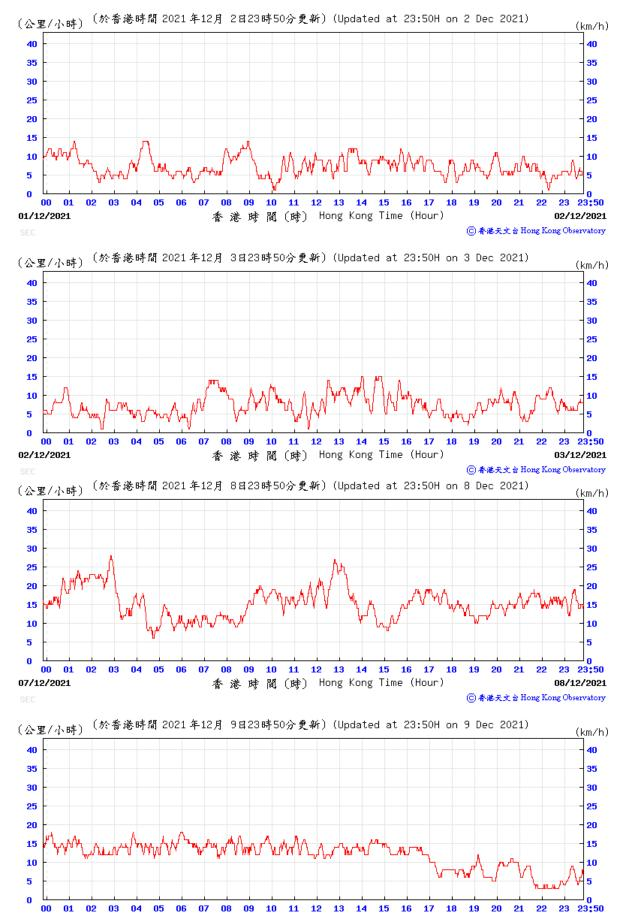
Date: January 2022

Appendix G









香港時間(時) Hong Kong Time (Hour) 09/12/2021 ⑤香港天文台 Hong Kong Observatory

08/12/2021

